

TSX **WRN** NYSE AMERICAN **WRN** 

# DEVELOPING CANADA'S PREMIER COPPER-GOLD MINE

CANADA'S LARGEST CRITICAL MINERALS MINE

**Corporate Presentation October 2023** 

#### FORWARD LOOKING STATEMENTS



The information provided in this presentation is not intended to be a comprehensive review of all matters and developments concerning Western Copper and Gold Corporation and its subsidiaries (collectively, the "Company"). This document should be read in conjunction with all other disclosure documents of the Company. No securities commission or regulatory authority has reviewed the accuracy or adequacy of the information presented herein.

Statements contained in this presentation that are not historical fact are "forward-looking statements" as that term is defined in the United States Private Securities Litigation Reform Act of 1995 and "forward-looking information" as that term is defined in National Instrument 51-102 of the Canadian Securities Administrators (collectively, "forward-looking statements"). Forwardlooking statements in this presentation include, without limitation, statements regarding mineral reserve and resource estimates, planned exploration and development activities, corporate objectives, the economic prospects of the Company's projects, the Company's future plans or future revenues, and timing of development, or potential expansion or improvements. Such forward-looking statements are based on certain assumptions that the Company believes are reasonable, including, without limitation, with respect to any mineral reserve or resource estimate, the key assumptions and parameters on which such estimates are based, prevailing and projected market prices and foreign exchange rates, projected capital and operating costs, continued availability of capital and financing, availability of equipment and personnel required for construction and operations, the Company not experiencing unforeseen delays, unexpected geological or other effects, equipment failures, permitting delays, and general economic, market or business conditions. Forward-looking statements are subject to known and unknown risks and uncertainties which could cause actual results to differ materially from estimated results. Such risks and uncertainties include, but are not limited to, the Company's ability to raise sufficient capital to fund development; changes in general economic conditions or financial markets, changes in prices for the Company's mineral products or increases in input costs; uncertainties

relating to interpretation of drill results and the geological continuity and grade of mineral deposits; that mineral resources and reserves are not as estimated; risks related to cooperation of government agencies and First Nations in the exploration and development of the property; litigation; legislative, environmental and other judicial, regulatory, political and competitive developments in Canada; technological and operational difficulties or inability to obtain permits encountered in connection with exploration and development activities; labor relations matters, and changing foreign exchange rates, all of which are described more fully in the Company's filings with the applicable regulatory agencies. The Company expressly disclaims any intention or obligation to update or revise any forward-looking statements whether as a result of new information, future events or otherwise, except as required by applicable securities legislation.

<u>Cautionary Note to U.S. Readers/Investors:</u> The United States Securities and Exchange Commission (the "SEC") permits U.S. mining companies, in their filings with the SEC, to disclose only those mineral deposits that a company can economically and legally extract or produce.

We use certain terms in this presentation, such as "measured", "indicated", and "inferred" "resources", that the SEC guidelines strictly prohibit U.S. registered companies from including in their filings with the SEC. "Inferred mineral resources" have a great amount of uncertainty as to their existence, and their economic and legal feasibility. It cannot be assumed that all or part of an inferred mineral resource will ever be upgraded to a higher category. Readers are cautioned not to assume that all or any part of an inferred mineral resource exists or is economically or legally mineable. U.S. investors are urged to consider closely the disclosure in the Company's Form 40-F, which may be obtained from the Company or from the SEC's website at www.sec.gov/edgar.shtml.



TRADING	Toronto Stock Exchange, NYSE American	WRN	TOP SHAREHOLDERS	Rio Tinto Canada	7.8%
CASH POSITION June 30, 2023	Cash & Short-Term Investments	C\$36.5 M	June 30, 2023	Fidelity Management & Research Co. LLC	6.2%
	Short/Long Term Debt	\$Nil		Mitsubishi Materials	5.0%
SHARE STRUCTURE October 2, 2023	Share Price	C\$1.83		Board and Senior Management	4.4%
	Market Cap	C\$296 M		Kopernik Global Investors, LLC	3.0%
	Issued and Outstanding	162,460,128		Franklin Advisers, Inc.	2.9%
	(Basic)			Claret Asset Management Corp.	2.3%
	Warrants	1,500,000	ROYALTY		
	Fully Diluted	171,016,547	(Osisko Gold Royalties)	Net Smelter Return (NSR)	2.75%

\*Note: See further detail in press release Mar 24, 2023 and Apr 11, 2023, filed on <u>www.SEDAR.com</u>. Mitsubishi Materials investment closed April 14, 2023, Rio Tinto Subscription closed May 1, 2023.

### WRN & CASINO COPPER-GOLD PROJECT



#### **CLEAR INVESTMENT THESIS**

One of the largest copper-gold projects in Canada Located in the Yukon – emerging mining district New Feasibility Study shows robust economics and long life

The state of the s

Strong copper market

#### **CONTINUING TO ADD VALUE**

- Significant resource expansion in 2020
- PEA released in 2021
- Feasibility Study released in 2022
- Strategic investments from Rio Tinto and Mitsubishi
  Permitting work progressing









#### **RIO TINTO KEY RIGHTS\***

- Rio has the right to appoint:
  - A member to Casino Copper-Gold Technical Committee
  - A non-voting observer to attend all meetings of the board
  - One director of the Company, if Rio Tinto's ownership increases to at least 12.5%
  - Three secondees to the Casino Copper-Gold Project Key Rights expire November 2023\*

#### **MITSUBISHI KEY RIGHTS\***

- Mitsubishi has the right to appoint:
  - A member to Casino Copper-Gold Technical and Sustainability Committee
  - One director of the Company, if Mitsubishi's ownership increases to at least 12.5%
  - Right of first negotiation to offtake

#### Key Rights expire March 2025\*

### WORKING WITH STRATEGIC PARTNERS



# RioTinto

- ✓ Drilling and Exploration program **complete**
- ✓ Metallurgical program **complete**
- ✓ Tailings facility review complete
- ✓ Feasibility Study review **complete**
- ✓ Permitting review **complete**
- Rio Tinto internal review **ongoing**



- Drilling program **ongoing**
- Advanced Metallurgical program **ongoing**
- Engineering review planned
- Project Execution review **planned**
- Additional activities as agreed to

### THE WORLD NEEDS A LOT MORE COPPER



12 million tonnes

copper equal to

over 150 new

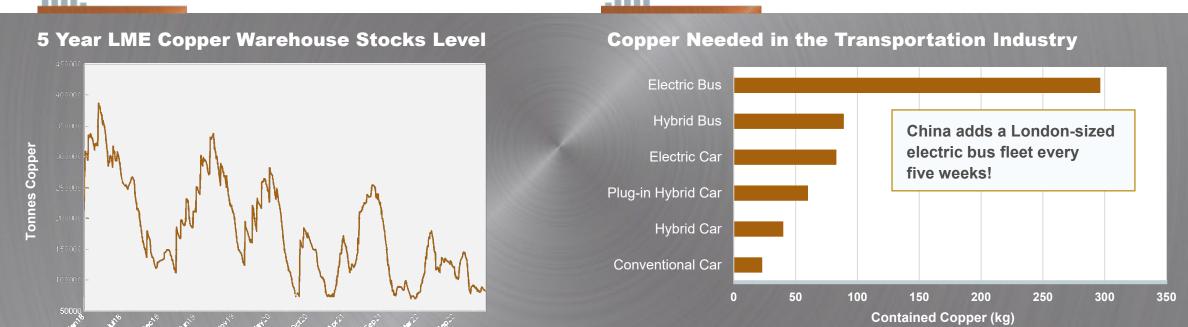
**Casino mines!** 



supply

- To keep global warming under 1.5 degrees, annual copper supply needs to grow by more than 12 Mt in the next 10 years – growth only 7 Mt in the past 20 years
- There are **limited copper projects** under development
- Copper inventories are at **lowest levels in a decade**

/ demand



## CANADA'S CRITICAL MINERALS STRATEGY





### POWERING THE GREEN AND **DIGITAL ECONOMY** FOR CANADA AND THE WORLD

- 5 million fully electric buses or 23 million electric battery vehicles

Over the LOM, Casino is expected to produce 4.27 billion lbs of

**copper**, which equals:

- Solar power systems contain ~11,000 lbs of copper per MW. To produce one MW of power you need ~5,000 solar panels
- Onshore wind farms use ~14,900 lbs of copper, offshore wind farms use ~21,068 lbs of copper per MW



Casino's copper could produce 30 million km of 10gauge wire, enough to go to the moon and back 40 times

Over the LOM, Casino is expected to produce 346 million lbs of **molybdenum**, moly and its alloys are used in:

liaht

bulbs



equipmen



building

materials



devices

electronic

TSX | NYSE AMERICAN | WR



- Canada aims to become a reliable source and global supplier of critical minerals through federal funding
- Casino will produce two of the 31 minerals and metals included on Canada's Critical Minerals List
  - copper
  - molybdenum
- Once in production, Casino will be **Canada's largest** critical mineral producer



#### TSX | NYSE AMERICAN | WRN 9

western

OPPER AND GOLD

34%

GOLD

GOLDIn Ibs<br/>urcesIn Ibs<br/>esourcesIn Ibs<br/>esourcesInferred Resources4%<br/>SILVER17%<br/>MOLY

46%

COPPER

Contained **Metal Value Distribution** in the M&I Mill Resource

## CASINO COPPER-GOLD AN ATTRACTIVE COPPER/GOLD MINE



#### COPPER

7.6 Billion Ibs
M+I Resources
+3.1 Billion Ibs
Inferred Resources

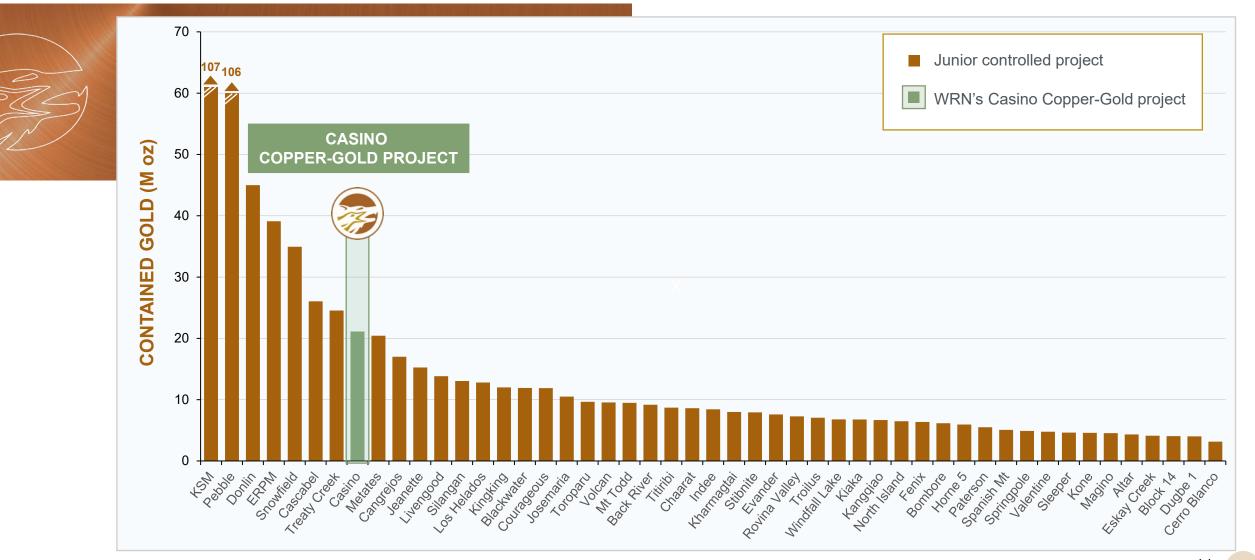
### 5<sup>th</sup> LARGEST UNDEVELOPED COPPER-GOLD PROJECT CONTROLLED BY A JUNIOR



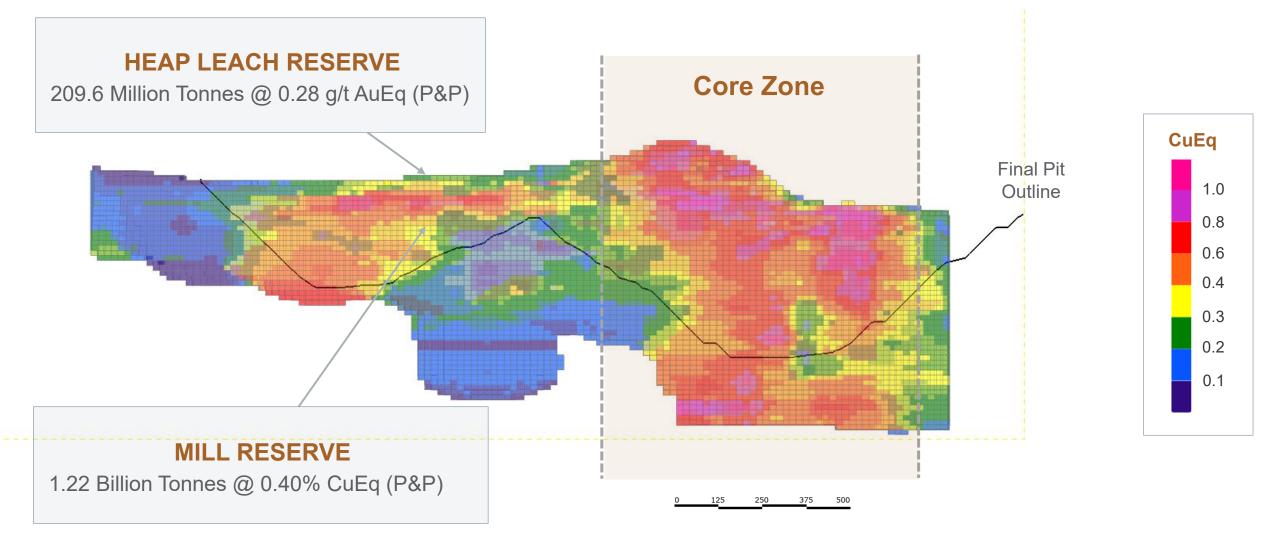














### CORE ZONE GRADES CONFIRMED BY DRILLING



#### Results confirmed or, in some cases, improved upon historical drilling

#### **Casino Copper-Gold Core Zone**

- 800 m X 500 m zone in the centre of the deposit
- Primarily breccia geology
- Grades significantly higher in this zone as compared to the overall resource grade

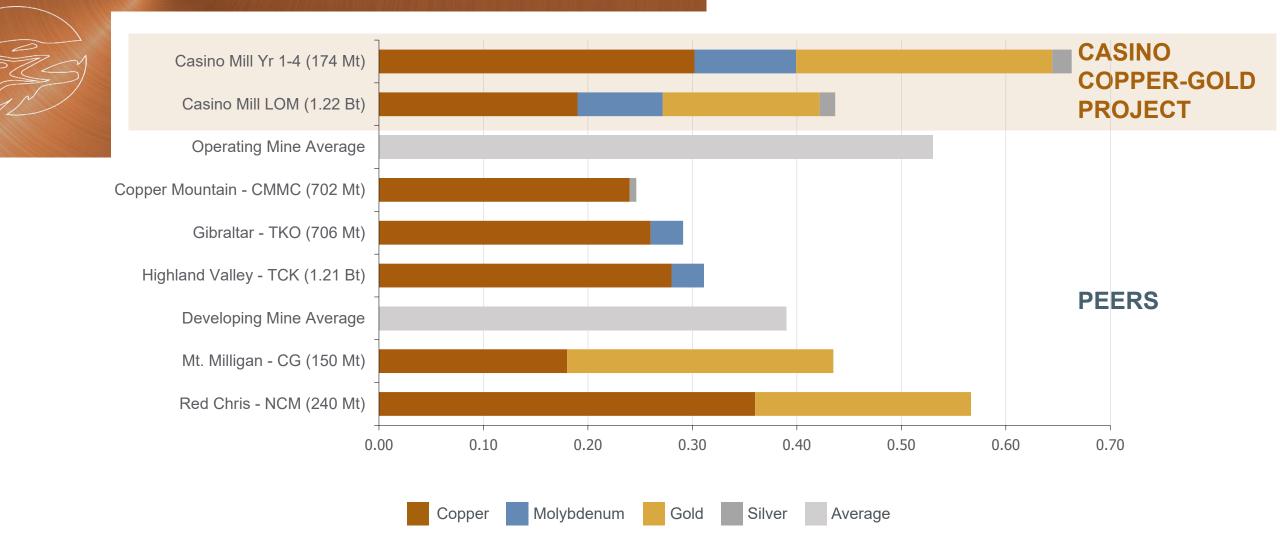
#### MINERAL RESOURCE - MILL MATERIAL BY NSR CUTOFF (C\$)

NSR Cog (\$/t)	Class	Mt	Copper (%)	Gold (g/t)	Moly (%)	Silver (g/t)	CuEq (%)
	Measured	144.9	0.30	0.38	0.024	2.1	0.64
6.11	Indicated	2,114.2	0.14	0.16	0.015	1.4	0.29
	M+I	2,259.0	0.15	0.18	0.016	1.4	0.31
30	Measured	102.3	0.35	0.46	0.029	2.3	0.77
	Indicated	328.2	0.26	0.29	0.030	2.2	0.52
	M+I	430.5	0.28	0.33	0.029	2.2	0.58









Note: See "Notes" in Appendix. Peers data based on mineral reserve estimates disclosed in such companies respective corporate websites or technical reports. All CuEq calculations based on US\$3.60/lb copper, US\$1,700/oz gold, US\$22/oz silver, and US\$14/lb moly with no consideration for metallurgical recovery. Mine averages, Mining Intelligence, May 2018

TSX | NYSE AMERICAN | WRN 15





# \$2.33 Billion

NPV AFTER-TAX (8%) 18.1%

IRR AFTER-TAX

# 0.43:1

STRIP RATIO

3 years

PAYBACK



### 27 years MINE LIFE - Mill operation

# \$10 Billion

LOM CASH FLOW AFTER-TAX



Metal Prices Cu US\$3.60/lb Au US\$1,700/oz Ag US\$22/oz Mo US\$14/lb


Note: Based on Casino Copper-Gold 2022 Feasibility Study at base case metal prices. See "Notes" in Appendix.



### **ECONOMIC THROUGHOUT THE COMMODITY CYCLE**



ECONOMICS		BASE CASE	SPOT*
Copper	(US\$/lb)	3.60	3.60
Gold	(US\$/oz)	1,700	1,825
Molybdenum	(US\$/lb)	14.00	25.00
Silver	(US\$/oz)	22.00	22.00
Foreign Exchange	(US\$:C\$)	0.80	0.73
NPV @ 8% (after-tax)	(C\$ M)	2,334	4,450
IRR (100% equity) (after-tax)	(%)	18.1	24.8
Cash Flow (Y1-Y4) (after-tax)	(C\$ M/y)	951	1,230
Cash Flow (LOM) (after-tax)	(C\$ M/y)	517	763
PAYBACK	(years)	3.3	2.5



Note: Based on Casino Copper-Gold 2022 Feasibility Study. See "Notes" in Appendix. \*Note: Spot prices based on August 2023 prices. Exchange rate applied to commodity prices only.

### SIGNIFICANT CONTRIBUTION FROM EARLY YEARS



			YEARS 1-4	LIFE OF MINE
AVERAGE ANNUAL CASH FLOW & COSTS	Cash Flow (Pre-tax)	(C\$ M)	1,033	662
	Cash Flow (After-tax)	(C\$ M)	951	517
	Net Smelter Return	(\$/t ore milled)	43.15	29.08
	Operating Cost	(\$/t ore milled)	11.16	
AVERAGE	Copper	(Mlbs)	241	163
ANNUAL METAL PRODUCTION	Gold	(kozs)	333	211
	Silver	(kozs)	1,596	1,277
	Molybdenum	(Mlbs)	15.5	15.1
	Copper Equivalent	(MIbs)	468	329
	Gold Equivalent	(kozs)	992	697



### FEASIBILITY STUDY OPERATING CASH COSTS



			BASE CASE
	BY- PRODUCT COSTS	Copper Cash Cost Net of By-Products (US\$/lb)	(0.80)
	CO- PRODUCT	Copper Cash Cost Co-Product (US\$/lb)	1.54
CO	COSTS	Gold Cash Cost Co-Product (US\$/oz)	799




Note: Based on Casino Copper-Gold 2022 Feasibility Study at base case metal prices. See "Notes" in Appendix.

### **FEASIBILITY STUDY CAPITAL COSTS**



PROJECTED CAPITAL	<b>C\$</b> Millions	
PROCESS PLANT &	Project Directs (including freight)	\$2,116
INFRASTRUCTURE	Project Indirects	\$431
	Contingency	\$369
	Subtotal Process Plant and Infrastructure	\$2,916
MINE COSTS	Mine Equipment	\$433
	Mine Preproduction	\$228
	Subtotal Mine Costs	\$661
	Owners Costs	\$41
TOTAL	Total	C\$3,618
	Sustaining Capital	\$751
	Total Life of Mine Capital Costs	\$4,369



Note: Based on Casino Copper-Gold 2022 Feasibility Study at base case metal prices. See "Notes" in Appendix.





#### SOCIAL

Committed to health and safety and committed to the protection of cultural values

- Ongoing Engagement with Local **Communities and First Nations**
- 16+ Years of Operating Responsibly in the Yukon
- **Co-operation Agreements Signed** with Key First Nations

#### **ENVIRONMENTAL**

Committed to exceeding best practices in protecting the environment

- Accepted the Robert E Leckie Award for outstanding Environmental stewardship
- Committed to MAC's Towards Sustainable Mining (TSM) initiative

#### GOVERNANCE

**Committed to high ethical** standards and building long term value

- **Corporate Disclosure Policy**
- Safety, Health & Environmental Policy
- Whistleblower Policy
- Insider Trading Policy



#### SUPPORTING

- Reconciliation
- Yukon First Nations cultural awareness Yukon-wide sport and culture
- Yukon-wide health care
- Yukon education and family literacy

- Yukon community food security
- Yukon-wide mental health support
- Industry association support



#### Note: Based on Casino Copper-Gold 2022 Feasibility Study. See "Notes" in Appendix.

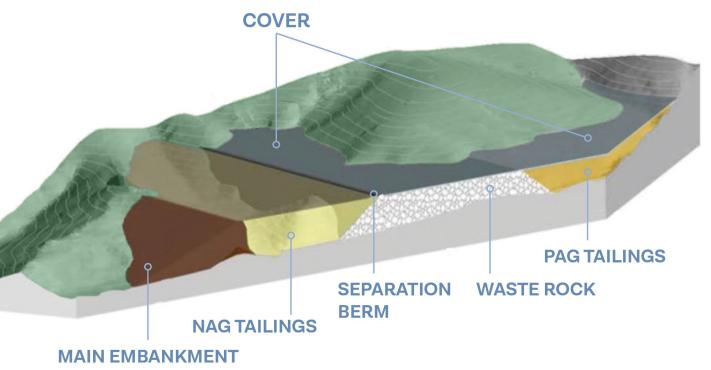
### WORKING WITH THE COMMUNITY

Tailings Facility RedesignReduced Risk, ReducedEnvironmental Impact andImproved Safety

- Redesign incorporates the outcomes of the BATT study – a collaboration with First Nations, YESAB and Yukon government
- Substantial reduction in the quantity of freestanding water impounded during operations
- PAG tailings moved to the back of the facility protected by Waste Rock and Main Embankment

- Closure by rock/sand cover limiting the need for tailings "pond"
- Several other changes to the design to reduce construction risk







## **ACCESS ROAD FUNDING SECURED**

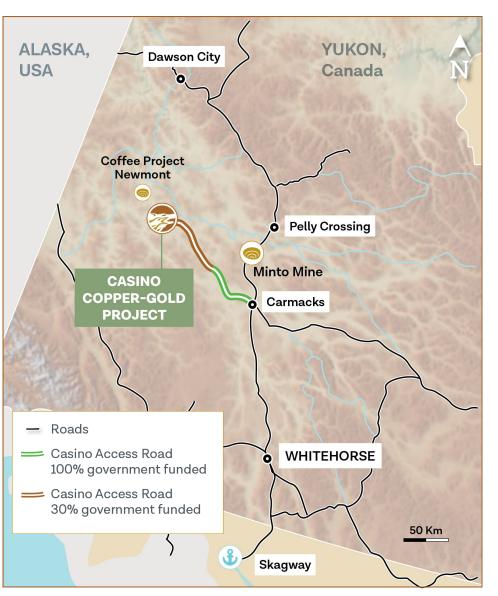




#### Committed from Governments for the Casino Copper-Gold Access Road

- Construction started early 2022
- Agreements reached with First Nations on key aspects of remaining road







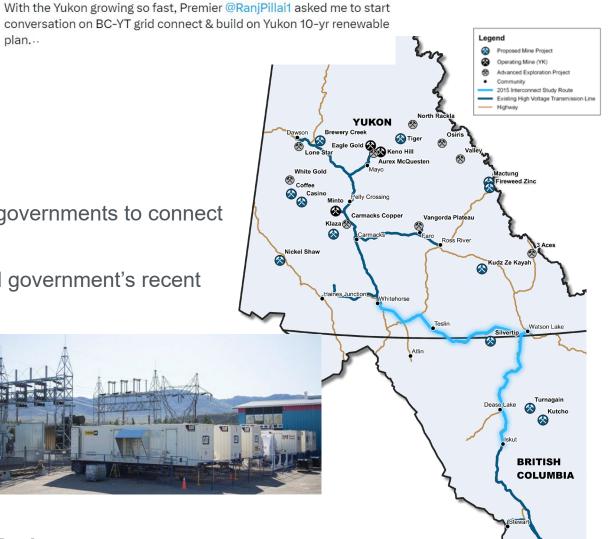
Canadian Prime Minister Justin Trudeau and Former Yukon Premier Sandy Silver

## DEVELOPMENTS ON POWER



Connecting Yukon's Power Grid Supporting Canada's future Green Economy

- Casino Base Case is to use an LNG power plant
- Discussions initiated in January with Yukon, BC and Federal governments to connect the BC and Yukon power grids
- Included in Yukon Minister Streicker's mandate letter, Federal government's recent budget included money to supply green energy from "coast to coast to coast"
- Interconnection would include 763 km of new line
- Yukon grid is beyond capacity, 22 rental diesel generators addressing shortfall
- Addition of the Casino Project would add 130 MW of load and help justify the connection
- Grid connection would be transformative for the Casino Project



John Streicker (he/him/his) 📀 @JohnStreicker · Jan 21

R

plan...

### CASINO PERMITTING TIMELINE





#### **KEY ASSET IN AN EMERGING NEW DISTRICT**





- Major miners in area Rio Tinto, Newmont, Agnico-Eagle, Kinross, and others
- ~ 30 million ounces of gold in district\*
- Significant **exploration upside**
- Government commitment to fund access to area
- Coffee project recently completed Environmental Assessment
- Community and First Nation support

### ENTERPRISE VALUE/PROJECT NPV (STUDY) BENCHMARKING (x)



• WRN trades at 0.16x NPV, a discount to its peers



### ENTERPRISE VALUE/COPPER EQUIVALENT RESOURCE BENCHMARKING (US¢/Ib CuEq)



 WRN is undervalued with greater growth opportunity compared to its peers



Source: RBC, Bloomberg, S&P Capital IQ and company disclosure as of April 14, 2023. Note: Copper equivalent resource calculated using \$3.50/lb Cu, \$8.50/lb Mo, \$0.85/lb Pb, \$1.10/lb Zn, \$8.00/lb Ni, \$35.00/lb Co, \$1,600/oz Au, \$21.50/oz Ag, \$1,100/oz Pd, and \$1,000/oz Pt.

TSX NYSE AMERICAN WRN 28

### PATH FORWARD AND INVESTMENT HIGHLIGHTS





Casino Copper and Gold Project already ticks many of the boxes

Upcoming

Catalysts

Significant copper and gold project Yukon – an emerging mining district Clear path to  $\checkmark$  unlock value

Continuing partnership with strategic investors in evaluation of Casino Submit EA proposal









#### **CORMARK SECURITIES**

Stefan Ioannou 416 943 4222


#### H.C. WAINWRIGHT & CO.

Heiko F. Ihle, CFA 212 356 0500

#### **AGENTIS CAPITAL**

Michael Gray, MSc 778 952 0978





## KEY MANAGEMENT TEAM WITH SUCCESSFUL TRACK RECORD 🐲



Ken Williamson, B.A.Sc., MBA, P.Eng Director & Interim Chairman

Former investment banker with a focus on capital markets and mergers and acquisitions. Extensive board experience.



Paul West-Sells, PhD President & CEO Metallurgical Engineer with significant management and metallurgical experience in increasingly senior roles with BHP, Placer Dome and Barrick.



Ken Engquist, B.Sc. COO 30 years leadership and development experience overseeing the de-risking and advancement of numerous mining projects from early-stage exploration through start-up and operation.

western

COPPER AND GOLD



Varun Prasad, CPA, CGA CFO Professional Accountant with extensive experience in financial reporting and regulatory matters and increasingly senior roles with WRN since 2011.



Shena Shaw VP, Environmental & Community Affairs Extensive experience in environmental consulting with a focus on responsible development of resource extraction through the environmental assessment and Indigenous engagement processes.



Cameron Brown, P.Eng Special Technical Advisor Formerly Project Manager for Bechtel Engineering and Western Silver Corporation.

TSX | NYSE AMERICAN | WRN 32





Ken Williamson, B.A.Sc., MBA, P.Eng Director & Interim Chairman Former investment banker. Mr. Williamson has served on the boards of Eicon Technology Corporation, Glamis Gold Ltd., BioteQ Environmental Technologies Inc., Uranium One Inc., BlackRock Ventures Inc., Quadra FNX Mining Ltd., Tahoe Resources Inc. and Goldcorp Inc.

Tara Christie, B.A.Sc., M.A.Sc., P.Eng Director President and CEO of Banyan Gold Corp. Ms. Christie serves on the boards of Constantine Metal Resources Ltd and Klondike Gold Corp. and was the President of one of the Yukon's largest placer mining operations. Founding board member of YESAB.

Michael Vitton, Director Mr. Vitton is the former Executive Managing Director, Head, US Equity Sales, Bank of Montreal Capital Markets where he originated and placed more than USD \$200 billion through public and secondary offerings and M&A transactions across all sectors.

#### Bill Williams, Ph.D., CPG Director

Economic geologist with expertise in company/project (e)valuations, M&A analyses, risk analysis, project management, and permitting strategies. Mr. Williams has served on the boards of Detour Gold Corporation, Zinc One Resources Inc. and Orvana Minerals Corp. Klaus Zeitler, Ph.D., Director Formerly Senior VP of Teck Cominco and founder and CEO of Inmet Mining Corporation. Currently Executive Chairman of Amerigo Resources Corp., Chairman and Director of Los Andes Copper Ltd., Chairman of Rio2Limited.



### SIGNIFICANT POSITIVE ECONOMIC IMPACT ON THE YUKON



**Economic Impact** of the development of Casino Copper-Gold on the Yukon and Canada

#### Over the Life of the Project, Casino is estimated to

- Contribute \$44.3 billion to Canada's GDP
- Create 132,280 full-time equivalent positions
- Generate \$12.8 billion in wages and salaries
- Generate \$11.2 billion in taxes and royalties to various governments

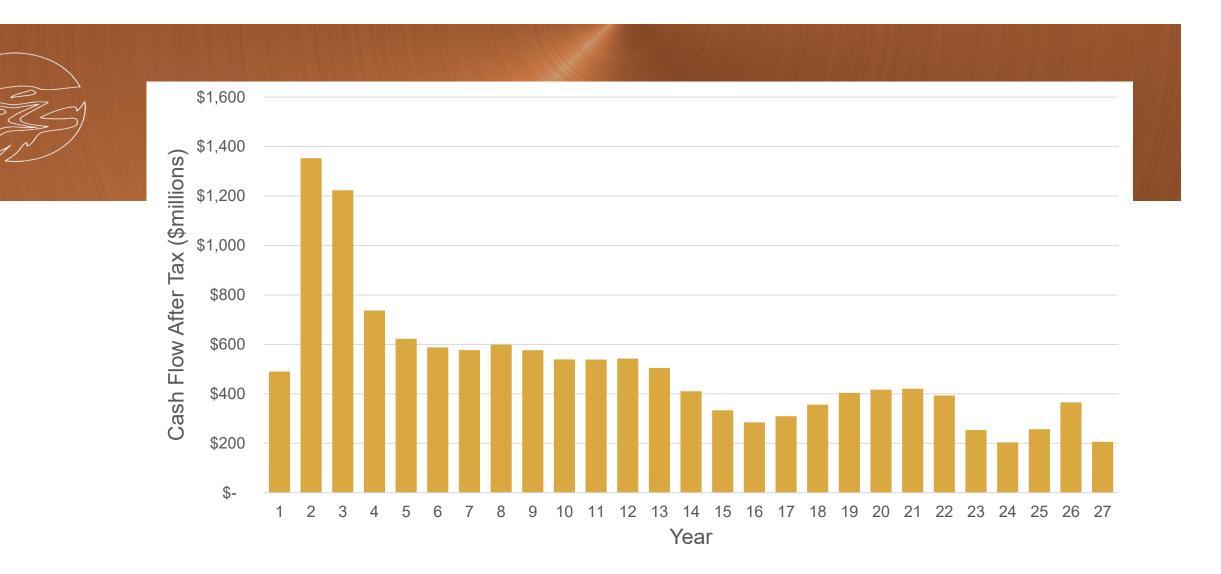
#### Each year Casino is estimated to

- Contribute \$1.3 billion to Yukon's economy
- Contribute \$1.5 billion to Canada's GDP through operation of the mine
- Creating 3,880 full-time equivalent positions
- Generate \$391 million in wages and salaries across Canada



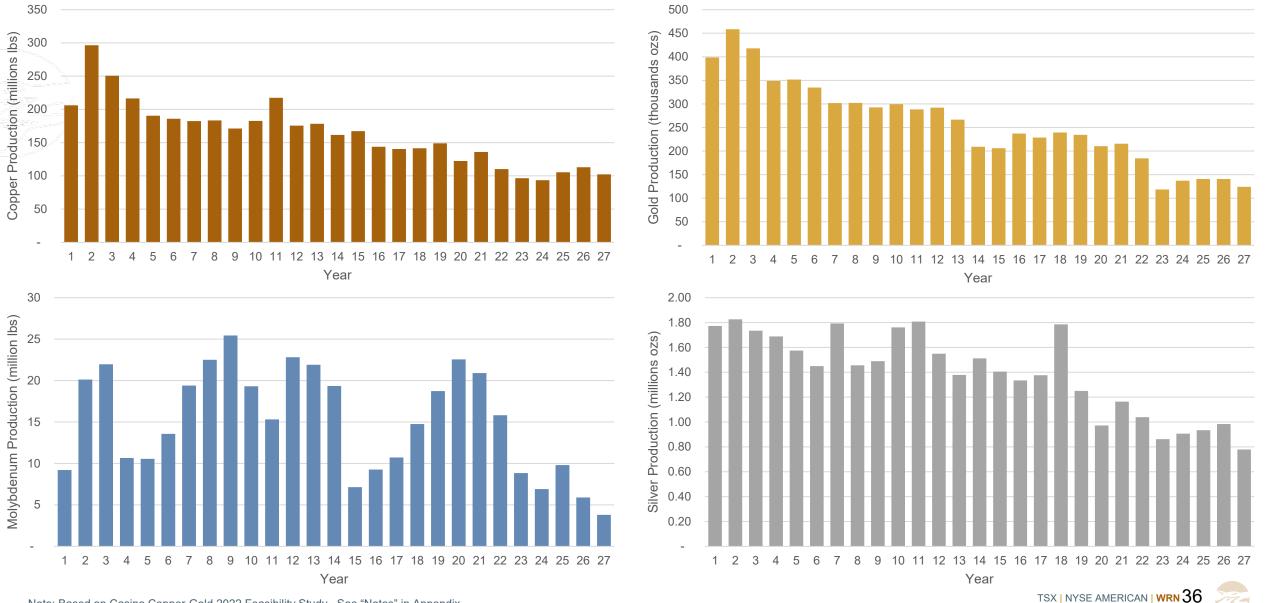






#### METAL PRODUCTION





Note: Based on Casino Copper-Gold 2022 Feasibility Study. See "Notes" in Appendix.

# SHARE VS COPPER PRICE PERFORMANCE





TSX | NYSE AMERICAN | WRN 37

# **ECONOMIC THROUGHOUT THE COMMODITY CYCLE**



					COPP	ER PRICE	(\$US)			
			\$3.00	\$3.50	\$3.60	\$4.00	\$4.50	\$5.00	\$5.50	
		NPV 8% (C\$M)	\$866	\$1,437	\$1,551	\$2,006	\$2,571	\$3,136	\$3,701	
	\$1,300	IRR %	12.1%	14.5%	14.9%	16.7%	18.7%	20.7%	22.5%	e bonstis deski
		Payback (yrs)	5.0	4.1	4.0	3.6	3.2	2.9	2.7	
		NPV 8% (C\$M)	\$1,261	\$1,831	\$1,944	\$2,396	\$2,961	\$3,526	\$4,091	Worken Works A
	\$1,500	IRR %	13.8%	16.1%	16.5%	18.2%	20.2%	22.1%	23.9%	
		Payback (yrs)	4.3	3.7	3.6	3.3	3.0	2.8	2.6	
(sn\$)		NPV 8% (C\$M)	\$1,655	\$2,221	\$2,334	\$2,786	\$3,351	\$3,917	\$4,481	BASE CASE
	\$1,700	IRR %	15.5%	17.7%	18.1%	19.7%	21.6%	23.5%	25.2%	PRICES
PRICE		Payback (yrs)	3.8	3.4	3.3	3.0	2.8	2.6	2.4	
2 2 2		NPV 8% (C\$M)	\$1,949	\$2,514	\$2,627	\$3,079	\$3,644	\$4,209	\$4,772	
	\$1,850	IRR %	16.7%	18.8%	19.2%	20.8%	22.7%	24.5%	26.2%	-
GOLD		Payback (yrs)	3.6	3.2	3.1	2.9	2.7	2.5	2.3	
6		NPV 8% (C\$M)	\$2,339	\$2,904	\$3,017	\$3,469	\$4,034	\$4,597	\$5,159	
	\$2,050	IRR %	18.3%	20.3%	20.7%	22.2%	24.0%	25.8%	27.5%	
		Payback (yrs)	3.2	2.9	2.9	2.7	2.5	2.4	2.2	
		NPV 8% (C\$M)	\$2,632	\$3,197	\$3,310	\$3,762	\$4,326	\$4,888	\$5,450	
	\$2,200	IRR %	19.4%	21.4%	21.8%	23.3%	25.1%	26.8%	28.4%	
		Payback (yrs)	3.0	2.8	2.8	2.6	2.4	2.3	2.2	

Note: Based on Casino Copper-Gold 2022 Feasibility Study. See "Notes" in Appendix. Base case metal prices used for commodities not listed. Exchange Rate 0.80\$US. NPV and IRR after tax.



C



	• 1917:	First known record of mineral claim
	● 1930's:	Discovery of silver-lead veins
/	1965-1980:	370 tonnes of hand-cobbed lead/silver ore sent to Trail, BC
	• 1967:	ID of Cu porphyry potential Brameda, Quintana & Teck diamond drill 12,300 m +RC drill 5,200 m
	• 1991:	Archer, Cathro and Associates diamond drill ~5,200 m
111	• 1992 -1995:	Pacific Sentinel Gold Corp. acquire property. Extensive program, including 73,000 m of diamond drilling, environmental & metallurgical studies, etc. Internal scoping study produced.
	<b>2004</b> :	Lumina Resources Corporation issues NI 43-101 compliant resource
	<b>2006</b> :	Western Copper acquires Lumina Resources Corporation
	<b>2008</b> :	Initial pre-feasibility study issued
	<b>2009-2010</b> :	Exploration program including 26,000 m of diamond drilling, new resource issued
	<b>2011</b> :	New pre-feasibility study issued
	<b>2013</b> :	Feasibility Study issued
	<b>2014</b> :	YESAB application filed
	<b>2016</b> :	Elevated to a YESAB Panel review
	<b>2018:</b>	BATT Study Completed
	<b>2019:</b>	Acquisition of Canadian Creek property, completion of ~15,000 meter infill drill program
	<b>2020</b> :	~12,000 meter drill program to further explore new targets, new resource issued
	<b>2021</b> :	PEA issued, Rio Tinto brought on as strategic investor
	• 2022:	Feasibility Study issued
	<b>2023:</b>	Mitsubishi brought on as strategic investor



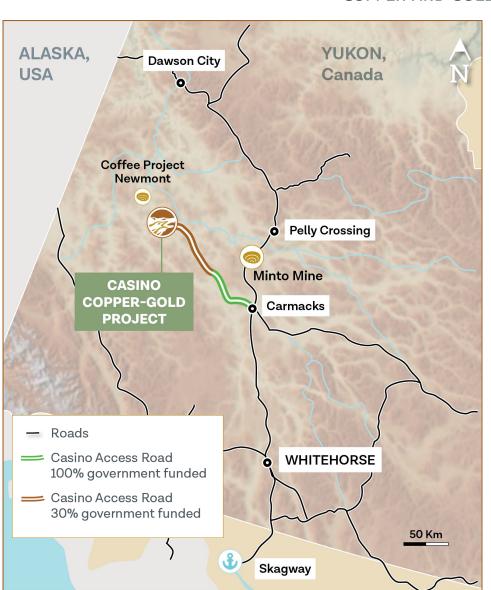


Engineering Lead:	M3 Engineering & Development
<ul> <li>Geotechnical:</li> </ul>	Knight Piésold
Mining:	Independent Mining Consultants, Inc.
Metallurgical:	ALS Metallurgical, International Metallurgical & Environmental, Arcadis (Chile)
<ul> <li>Access road:</li> </ul>	Associated Engineering
• Power:	Siemens
• Permitting Lead:	Stantec
Owner's Team	
<ul> <li>Paul West-Sells:</li> </ul>	President & Chief Executive Officer
<ul> <li>Ken Engquist:</li> </ul>	Chief Operating Officer
<ul> <li>Shena Shaw:</li> </ul>	VP Environmental & Community Affairs
Chandni Kher:	Director, Environmental & Regulatory Affairs
Cam Brown:	Special Technical Advisor
<ul> <li>Jay Corman:</li> </ul>	Manager, Special Projects
Heather Brown:	Consulting Geologist
• Jeff Austin:	Consulting Metallurgist



## CASINO COPPER-GOLD PROJECT EXCELLENT LOCATION

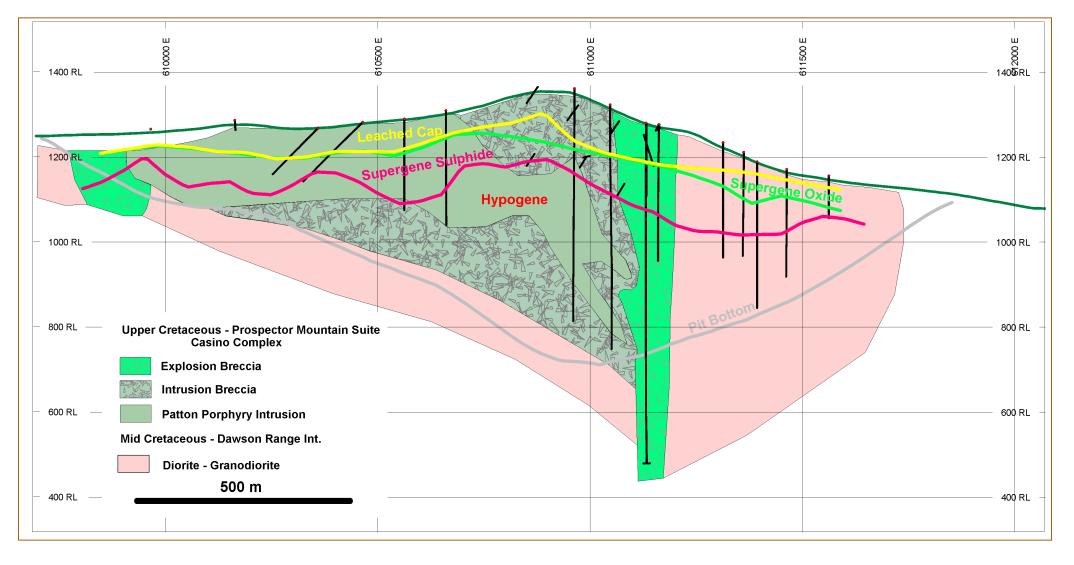
- Yukon, Canada Low political risk
- Population 40,000
- Casino project is located 380 km from Whitehorse, Yukon
- 560 km from year-round port at Skagway, Alaska
- Mine and mill are in Selkirk First Nation Traditional Territory – same territory as the Minto mine
- Other First Nations affected by Project:
  - Little Salmon Carmacks First Nation
  - Tr'ondëk Hwëchin
  - White River First Nation
  - Kluane First Nation













# MINING

- Pit designs for five mining phases were developed to produce 45.4 M tonnes per year of mill feed ore
- Mill material is limited to approximately 1.2 billion tonnes due to TMF capacity
- The pits were designed with 40 m wide ramps, 20 m benches. 45 degree overall pit slope angles for most of the pit with some areas at 42 degrees.
- Komatsu 980E or similar haul trucks (370 tonne class)
- Floating cone based on US\$1.75/lb copper, US\$835/oz gold – very low prices as pit is constrained by TMF capacity.
- Pit is electrified to power shovels and drills
- Strip ratio: 0.43:1 LOM





### CASINO COPPER-GOLD PROJECT PROCESSING



## • Milling

- Throughput: average LOM 120,000 tonnes per day
- Grinding Circuit: 40 ft SAG Mill (29 MW) + 2 x 28 ft Ball Mills (22 MW each)
- Medium soft ore: BWi 14.5 kWh/t, 200 µm primary grind

## Flotation

- Conventional copper/moly circuit
- Recoveries: Copper 86%, Gold 67%, Moly 71%, Silver 53%
- Sulfide removal circuit to produce suitable tailings for dam construction

## • Heap Leach

- Conventional crush/conveyer stack valley fill heap leach
- 25,000 tonnes per day
- SART to remove copper from solution
- Recoveries: Gold 80%, Silver 26%, Copper 18%



## **EXCELLENT CONCENTRATE QUALITY**



	ELEMENT	AVG VALUE	UNIT		ELEMENT	AVG VALUE	UNIT
	Copper	28	%		Molybdenum	57.4	%
	Gold	25	g/t	۳	Copper	0.39	%
ATE	Silver	120	g/t	CONCENTRATE	Rhenium	133.5	g/t
TRA	Molybdenum	0.05	%		Iron	0.8	%
CONCENTR	Iron	26	%	ONC			%
NO	Sulphur	36	%		Sulphur	37.9	
ER C	Arsenic	200	g/t	NUN	Arsenic	1,659	g/t
<b>H</b>	Antimony	250	g/t	DE	Antimony	100	g/t
COPPI	Mercury	1	g/t	MOLYBDENUM	Mercury	<1	g/t
	Cadmium	40	g/t	<b>M</b> O	Cadmium	3	g/t
	Fluorine	100	g/t		Fluorine	ND	g/t
	Silica	2	%		Silica	1.74	%

Note: based on Casino Copper-Gold 2022 FS, see "Notes" in Appendix.



# **INFASTRUCTURE ROADS**




## **Straight-Forward Road Access**

- All roads are well maintained and used year-round
  - 380 km from Whitehorse
  - 560 km from Skagway, Alaska (concentrate load-out facility)
    - 358 km existing major highway
    - 70 km existing road to be upgraded by Yukon Government
    - 132 km new all-weather road will be built, subsidized by government
- Majority of the route the same as used by the Minto Mine

## • Low traffic volume

- Current peak daily volume for all vehicles along route (at Carcross North)
   = 886 vehicles /day (40 per hr)
- The Casino project would add 20 concentrate trucks a day to this route
   = only 2.5% total daily increase in traffic



# CASINO COPPER-GOLD PROJECT INFRASTRUCTURE POWER & PORT

## Power

- Power to be supplied by 3 gas turbine generators & 1 steam turbine generator for a combined installed capacity of > 200 MW
- Fuel LNG trucked from Ft. Nelson
- MOU signed with Ferus Natural Gas Fuels Inc. to supply LNG
- City of Whitehorse currently powered by LNG

## Port of Skagway

- Yukon Government signed MOU with Municipality of Skagway securing port space in March 2023
- Facility recently shipped Minto mine's copper concentrate
- Port in the past has shipped ore in greater amounts than planned for Casino Copper-Gold
- Port is 560 km from Casino Copper-Gold





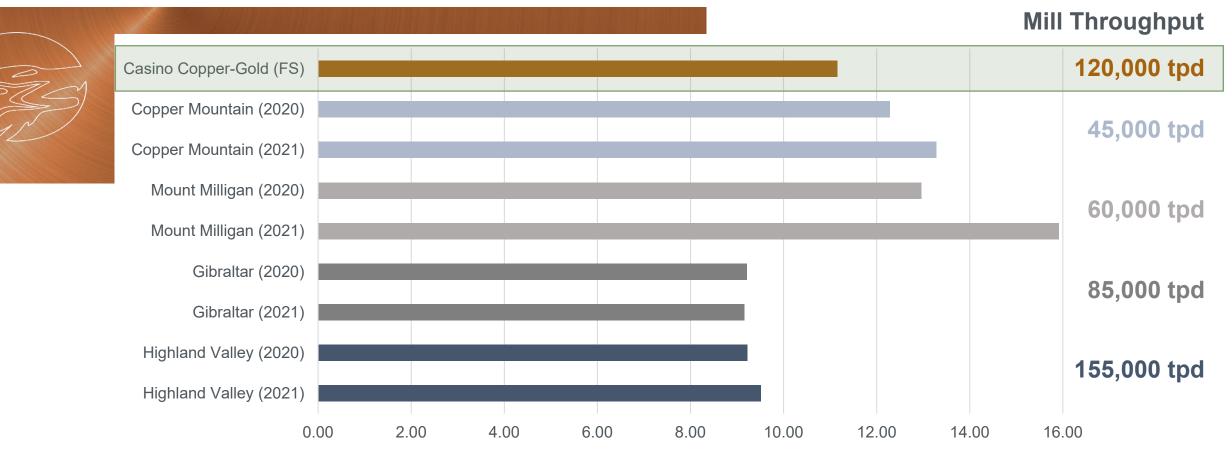
# FEASIBILITY STUDY OPERATING COST



			LOM (C\$/TONNE)
MILLI	NG ATION	Milling	\$6.42
		Mining	\$4.28
		General & Administrative	\$0.46
		Total	\$11.16
		Heap Leach Operation	\$1.93
		ADR/SART	\$4.80
		Total	\$6.73







## SITE OPERATING COSTS PER TONNE MILLED (C\$)



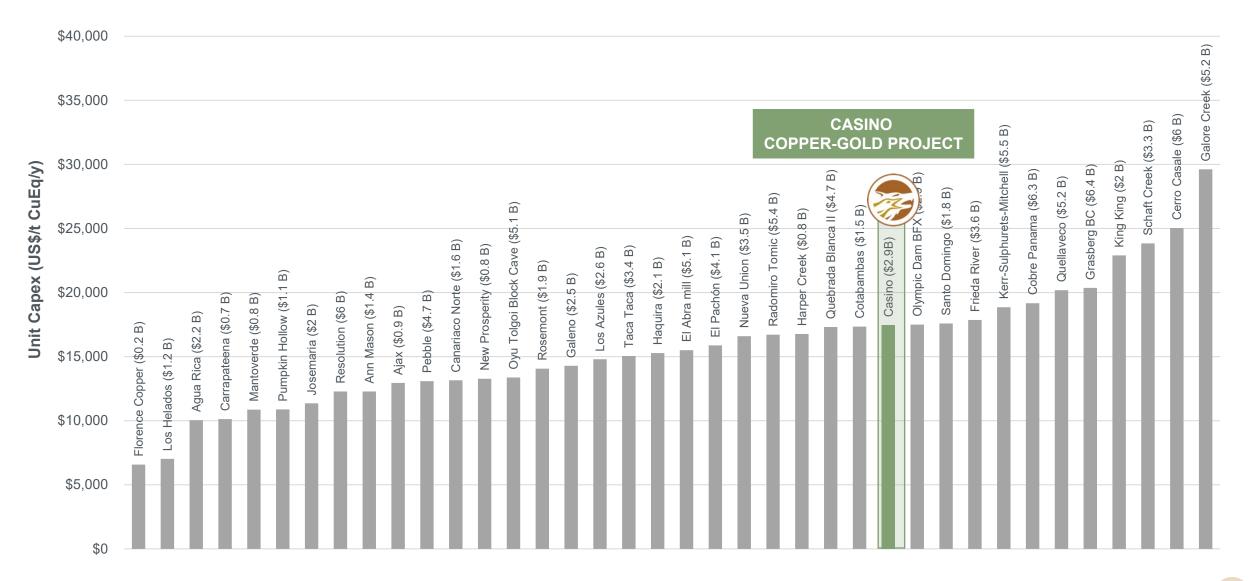
TSX | NYSE AMERICAN | WRN 49





**COMPARABLE CAPEX** 

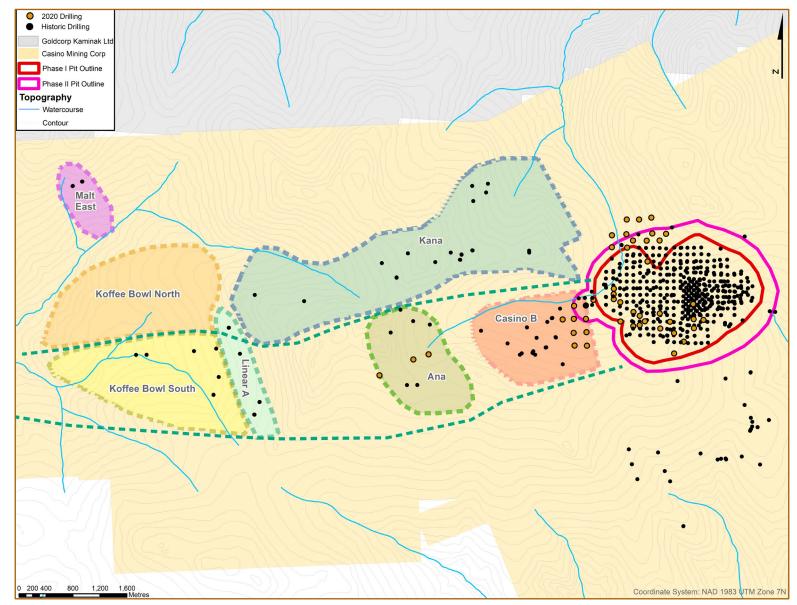












Note: See "Notes" in Appendix

TSX | NYSE AMERICAN | WRN 51





				IILL RES							
Class	Mt	NSR (C\$/t)	Copper (%)	Gold (g/t)	Moly (%)	Silver (g/t)	CuEq (%)	Copper (M lb)	Gold (M oz)	Moly (M lb)	Silver (M oz
Measured	144.9	40.09	0.30	0.38	0.024	2.1	0.64	953	1.8	75.2	9.
Indicated	2,114.2	20.34	0.14	0.16	0.015	1.4	0.29	6,493	11.1	716.0	93.
M+I	2,259.0	21.60	0.15	0.18	0.016	1.4	0.31	7,446	12.9	791.2	103.
Inferred	1,371.5	15.41	0.10	0.14	0.000	4.4	0.01	2.000	0.4	000.0	50
	.,	10.41	0.10	0.14	0.009	1.1	0.21	3,029	6.1	286.0	50.
	.,				RESOURCE	: (\$6.61/t NSI	R CUT-OFF	)	6.1		50.
Class	Mt	NSR (C\$/t)		LEACH per				)   Cor	oper	Gold (M oz)	Silver
		NSR	HEAP Cop	LEACH per	RESOURCE Gold	: (\$6.61/t NSI Silver	R CUT-OFF AuEc (g/t)	)   Cor	oper	Gold	Silver (M oz)
Measured	Mt	NSR (C\$/t)	HEAP Cop (%	LEACH per )	RESOURCE Gold (g/t)	: (\$6.61/t NSI Silver (g/t)	R CUT-OFF AuEc (g/t) 0.	)   Cor (M 47	oper Ib)	Gold (M oz)	Silver (M oz) 3.
Class Measured Indicated M+I	Mt 43.3	NSR (C\$/t) 23.79	HEAP Cop	LEACH per ) 0.05	RESOURCE Gold (g/t) 0.44	: (\$6.61/t NSI Silver (g/t) 2.7	R CUT-OFF AuEc (g/t) 0.	) I Cor (M 47 23	oper lb) 51.5	Gold (M oz) 0.62	50.4 Silver (M oz) 3.7 10.4 14.4



			TOTAL RESOUR	RCE (MILL + HE	AP LEACH)			
Class	Mt	NSR (C\$/t)	Copper (%)	Gold (g/t)	Silver (g/t)	Copper (M lb)	Gold (M oz)	Silver (M oz)
Measured	188.2	36.34	0.24	0.40	2.2	1,005.0	2.4	13.3
Indicated	2,302.6	19.61	0.13	0.17	1.4	6,638.1	12.4	103.9
M+I	2,490.7	20.88	0.14	0.18	1.5	7,643.1	14.8	117.:
Inferred	1,412.5	15.30	0.10	0.14	1.2	3,075.5	6.3	52.3





					MILL RE	SERVE					
Class	Mt	NSR (C\$/t)	Coppe (%)	r Gold (g/t)	Moly (%)	Silver (g/t)	CuEq (%)	Copper (M Ib)	Gold (M oz)	Moly (M Ib)	Silver (M oz)
Proven	140.1	38.50	0.31	0.39	0.024	2.1	0.67	944	1.8	74.9	9.4
Probable	1,076.9	23.68	0.17	0.19	0.021	1.6	0.36	4,135	6.7	497.1	55.
P+P	1,217.1	25.38	0.19	0.22	0.021	1.7	0.40	5 070	8.5	571.9	6.9
	1,217.1	23.30	0.19	0.22	0.021	1.7	0.40	5,079	0.0	571.5	0.
	1,217.1	23.30	0.19			I RESERVE		5,079	0.0	371.9	0.
Class	Mt	NSR (C\$/t)	Gold (g/t)					Gold (M oz)	Copper (M lb)	Moly (M lb)	Silve
Class		NSR	Gold	H Copper	EAP LEACH Moly	I RESERVE Silver	AuEq	Gold	Copper	Moly	Silve (M oz
	Mt	NSR (C\$/t)	Gold (g/t)	H Copper (%)	EAP LEACH Moly (%)	I RESERVE Silver (g/t)	AuEq (g/t)	Gold (M oz)	Copper (M Ib)	Moly (M Ib)	Silver (M oz) 3.1 9.4

**NOTES** 



## "Casino Copper-Gold Feasibility Study"

- Technical report entitled "Casino Copper-Gold Project, Form 43-101 F1 Technical Report Feasibility Study" dated June 13, 2022, a copy of which is available on the Company's website at www.westerncopperandgold.com.
- Prepared by: Daniel Roth, P.Eng.; Laurie Tahija, MMSA-QP; Patrick Dugan, P.E.; Mike Hester, F Aus IMM; John M. Marek, P.Eng.; Carl Schulze, P.Geo.; Daniel Friedman, P.Eng; Scott Weston, P.Geo; each of whom is a qualified person pursuant to National Instrument 43-101 ("Qualified Person")
- Mineral Resources
  - The Mineral Resources have an effective date of 29 April 2022 and the estimate was prepared using the definitions in CIM Definition Standards (10 May 2014).
  - All figures are rounded to reflect the relative accuracy of the estimate and therefore numbers may not appear to add precisely.
  - Mineral Resources that are not Mineral Reserves do not have demonstrated economic viability.
  - Mineral Resources for leach material are based on prices of US\$3.50/lb copper, US\$1,650/oz gold and US\$22/oz silver
  - Mineral Resources for mill material are based on prices of US\$3.50/lb copper, US\$1,650/oz gold, US\$22/oz silver, and US\$12.00/lb moly.
  - Mineral Resources are based on NSR cut-off of C\$6.61/t for leach material and C\$6.11/t for mill material.
  - NSR value for leach material is as follows:
    - NSR (C\$/t) = \$15.21 x copper (%) + \$50.51 x gold (g/t) + \$0.210 x silver (g/t), based on copper recovery of 18%, gold recovery of 80% and silver recovery of 26%.

- NSR value for hypogene sulphide mill material is:
  - NSR (C\$/t) = \$73.81 x copper (%) + \$41.16 x gold (g/t) + \$213.78 x moly (%) + 0.386 x silver (g/t), based on recoveries of 92.2% copper, 66% gold, 50% silver and 78.6% moly.
- NSR value for supergene mill material is:
  - NSR (C\$/t) = \$80.06 x recoverable copper (%) + \$43.03 x gold (g/t) + \$142.11 x moly (%) + 0.464 x silver (g/t), based on recoveries of 69% gold, 60% silver and 52.3% moly. Recoverable copper = 0.94 x (total copper soluble copper).
- Mineral Resources are reported in relation to a conceptual constraining pit shell in order to demonstrate reasonable prospects for eventual economic extraction, as required by the definition of Mineral Resource in NI 43-101; mineralization lying outside of the pit shell is excluded from the Mineral Resource.
- AuEq and CuEq values are based on prices of US\$3.50/lb copper, US\$1,650/oz gold, US\$22/oz silver, and US\$12.00/lb moly, and account for all metal recoveries and smelting/refining charges.
- The NSR calculations also account for smelting and refining charges and payables.







- Mineral Reserve
  - The Mineral Reserve estimate has an effective date of June 13, 2022 and was prepared using the CIM Definition Standards (10 May 2014).
  - Columns may not sum exactly due to rounding.
  - Mineral Reserves are based on commodity prices of US\$3.25/lb Cu, US\$1,550/oz Au, US\$12.00/lb Mo, and US\$22.00/oz Ag.
  - Mineral Reserves amenable to milling are based on NSR cutoffs that vary by time period to balance mine and plant production capacities. They range from a low of \$6.11/t to a high of \$25.00/t.
  - NSR value for supergene (SOX and SUS) mill material is
    - NSR (C\$/t) = \$73.63 x recoverable copper (%) + \$40.41 x gold (g/t) + \$142.11 x moly (%) + 0.464 x silver (g/t), based on recoveries of 69% gold, 52.3% molybdenum and 60% silver. Recoverable copper = 0.94 x (total copper soluble copper).
  - NSR value for hypogene (HYP) mill material is
    - NSR (C\$/t) = \$67.88 x copper (%) + \$38.66 x gold (g/t) + \$213.78 x moly (%) + \$0.386 x silver (g/t), based on recoveries of 92.2% copper, 66% gold, 78.6% molybdenum and 50% silver.
  - Mineral Reserves amenable to heap leaching are based on an NSR cutoff of \$6.61/t.



- NSR value for leach material is
  - NSR (C\$/t) = \$14.05 x copper (%) + \$47.44 x gold (g/t) + \$0.210 x silver (g/t), based on recoveries of 18% copper, 80% gold and 26% silver.
- AuEq and CuEq values are based on prices of US\$ 3.25/lb Cu, US\$1,550/oz Au, US\$12.00/lb Mo, and US\$22.00/oz Ag, and account for all metal recoveries and smelting/refining charges.
- The NSR calculations also account for smelter/refinery treatment charges and payables.

## Other technical information in this presentation:

- Technical information regarding the Casino Copper-Gold Project contained in this presentation is based on the Casino Copper-Gold 2022 FS prepared by or under the supervision of the Qualified Persons noted previously.
- Copper equivalent calculations in this presentation, not associated with the Casino mineral resource or reserve, are based on: US\$3.60/lb copper; US\$1,700/oz gold; US\$14/lb molybdenum; and US\$22/oz silver with no accounting for metallurgical recovery.





info@westerncopperandgold.com 604 684 9497

www.westerncopperandgold.com